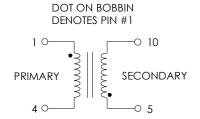
# TABLE 1: ELECTRICAL SPECIFICATIONS AT 25 °C

SWITCHING TRANSFORMER DESIGNED FOR USE WITH POWER INTEGRATIONS TNY-254 REFER TO APPLICATION CIRCUIT OF FIGURE 3.

PARAMETER	S MIN.	PEC LIMIT	MAX.	UNITS
PRIMARY INDUCTANCE (1-4) FREQ. = 100 KHZ @ 0.250Vrms	3150	3500	3850	μНΥ
TURNRATIO'S: SECONDARY (5-10): PRIMARY (1-4)		1: 6.375		<u>+</u> 4%
PRILEAKAGE IND. (5-10 SHORTED) FREQ. = 100 KHZ @ 0.250Vrms			90.0	μНΥ
HIPOT: PRIMARY TO SECONDARY	3000			Vrms
APP CIRCUIT PARAMETERS: (1) AC INPUT VOLTAGE DC HOT RAIL VOLTAGE OUTPUT VOLTAGE OUTPUT CURRENT CONTINUOUS LINE REGULATION (85 TO 265 Vac) LOAD REGULATION 10-100% RIPPLE	85 110 100 	7.0  0.50 0.30 75.0	265 375 600 	Vac Vdc Vdc mA ±% ±% ±mV

FIGURE 1: SCHEMATIC DIAGRAM



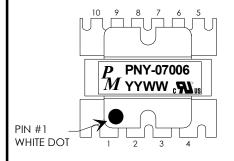
#### NOTE1:

**REINFORCED INSULATION SYSTEM, UL1950, IEC950, CSA-950:**A) ALL MATERIALS MEET "UL", "CSA" & "IEC" REQUIREMENTS
B) TRIPLE BASIC INSULATED SECONDARY.

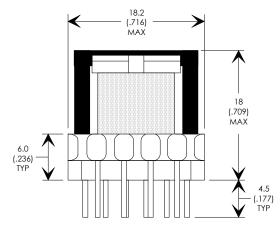
- C) DESIGNED TO MEET >6.2mm CREEPAGE REQUIREMENTS.
- D) VARNISH FINISHED ASSEMBLY.
- E) UL1950 & CSA-950 CERTIFIED: FILE #E162344.
- F) UL CLASS (B) 130 INSULATION SYSTEM PM130-R1, PM130-H1, PM130-H1A (UL FILE #E177139) OR ANY UL AUTHORIZED CLASS (B) INSULATION SYSTEM.

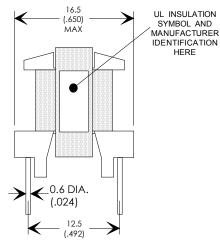
(1) REFER TO APPLICATION CIRCUIT OF FIGURE 3.

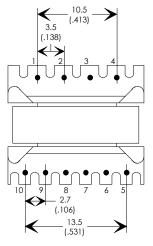
## FIGURE 2: PHYSICAL DIMENSIONS mm (INCHES)











REV.	DESCRIPTION OF CHANGES	BY
04/08/99	ORIGINAL RELEASE	PP
04/14/99	ADD APPLYCATION NOTE AND CIRCUIT	PP
01/12/00	UPDATE TO UL CLASS (B) SYSTEM (E177139) & RECOGNIZED (E162344)	MD
04/12/01	CORRECT PRIMARY IND. & TURN RATIO PIN ORDER	LL
12/10/01	UPDATED NEW DIMENSIONS ON DRAWING	MP



UNLESS OTHERWISE SPECIFIED DIMENSIONS ARE IN MM DIMENSIONAL TOLERANCES ARE: DECIMALS ANGLES

.X + .25 + 0 ° 30'

**RoHS** 

.X  $\pm$  .25  $\pm$ 0 ° 30' .XX  $\pm$  .15 DO NOT SCALE DRAWING

FLYBACK TRANSFORMER CONTROL DRAWING		
PREMIER P/N: PNY-07006	REVISION: 12/10/01	
DRAWNBY: PETER PHAM	REF: TNY-254	
SCALE: NONE	SHEET: 1 OF 2	

## APPLICATION NOTES

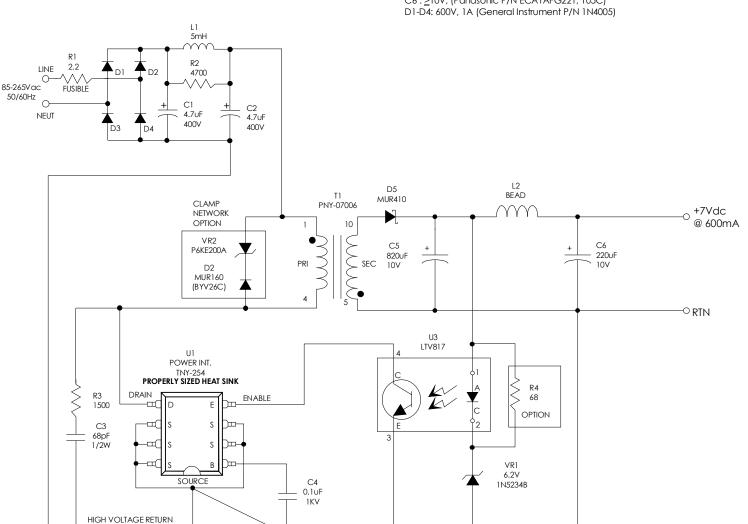
Premier Magnetics' PNY-07006 Switch Mode Transformer was designed for use with Power Integrations, Inc. TNY254 off-line switchmode regulator in the Flyback Buck-Boost circuit configuration. This conversion topology will provide an isolated output with efficiencies up to 90%. Premiers' PNY-07006 transformer has been optimized to provide maximum power throughput.

The TNYXXX series from Power Integrations, Inc. are self contained 40 or 130KHz switching regulators. This series contains all necessary functions for an off-line switched mode control DC power source. These switching regulators provide a very simple solution to off-line low power designs less than 5W and off high volate DC Bus designs less than 10W. The inductors and transformer used with the TNYXXX are critical to the performance of the circuit. They define the overall efficiency, output power and overall physical size.

Below is a universal input high precision 4.2 watt application circuit utilizing Power Integrations TNY254 switching regulator in the flyback buck-boost configuration. The component values listed are intended for reference purposes only. Proper thermal managment of the TNY254 & D5 is required for reliable operation. The TNY254 should be mounted on  $\geq 0.75$  in<sup>2</sup>, 2oz copper clad to provide a proper heat sink starting point for evaluation. The component values listed are intended for reference purposes only. Careful evaluation by the end user is required and should be based on the actual application & it's associated environmental conditions.

#### FIGURE 3: TYPICAL APPLICATION CIRCUIT

PREMIER MAGNETICS PART NUMBERS: (REQUEST DATA SHEETS BY PART#) T1 = PNY-07006 MAIN SWITCHING TRANSFORMER ALUMINUM ELECTROLYTIC FILTER CAPACITOR RATINGS: C5: ≥ 10V, Ripple Rated ≥ 750mA @ Max. Op. Temp. (Panasonic P/N EEUFA1A821, 105C) C6: ≥10V, (Panasonic P/N ECA1AFG221, 105C)





UNLESS OTHERWISE SPECIFIED DIMENSIONS ARE IN MM DIMENSIONAL TOLERANCES ARE:

DECIMALS	ANGLES
.X <u>+</u> .25	<u>+</u> 0 ° 30'
.XX <u>+</u> .15	
DO NOT SCA	ALF DRAWING

FLYBACK TRANSFORMER CONTROL DRAWING			
PREMIER P/N: PNY-07006	REVISION: 12/10/01		
DRAWNBY: PETER PHAM	REF: TNY-254		
SCALE: NONE	SHEET: 2 OF 2		